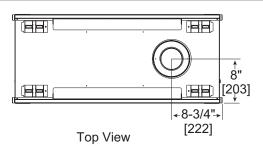
Specifications GDST3831I

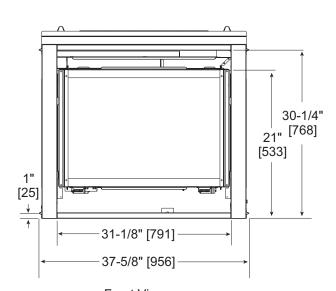


Please consult the manufacturer's installation manual for all details and requirements before making a final design layout decision.

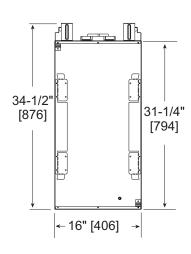
GDST3831|
See-Through Direct Vent
Gas Fireplace

MODEL	FRONT WIDTH		BACK WIDTH		HEIGHT		DEPTH		VIEWING AREA
GDST3831I	Actual	Framing	Actual	Framing	Actual	Framing	Actual	Framing	30-1/2 x 21
	37-5/8	38-1/8	37-5/8	38-1/8	34-1/2	34-3/4	16	15	

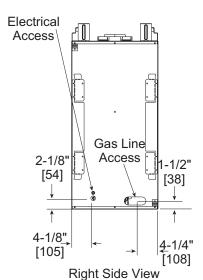




Front View



Left Side View

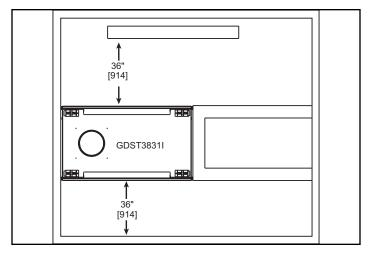


Specifications GDST38311

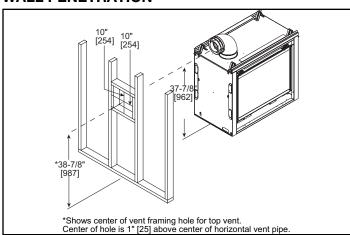
## MINIMUM FIREPLACE CLEARANCES

AREA	TO COMBUSTIBLES
CLEARANCE TO CEILING	31
COMBUSTIBLE/NON-COMBUSTIBLE FLOOR	0
ENDS OF APPLIANCE	1/2
GLASS SIDES OF APPLIANCE	36

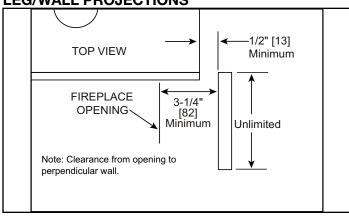
## **APPLIANCE LOCATION**



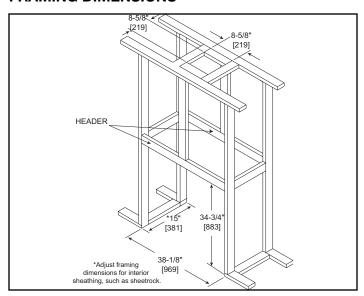
## **WALL PENETRATION**



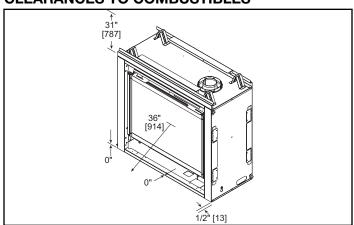
# **LEG/WALL PROJECTIONS**



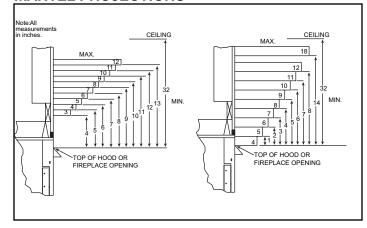
# FRAMING DIMENSIONS



# **CLEARANCES TO COMBUSTIBLES**



# **MANTEL PROJECTIONS**



PRODUCT LISTING CODES				
US	ANSI Z21.88-2007			
CAN	CSA 2.33a-2007			
C UL US LISTED	UL307B			

Product information provided is not complete and is subject to change without notice. Product installation must adhere strictly to instructions accompanying product to avoid risk of fire and potential injury.

Additional information can be found online at www.heatilator.com



