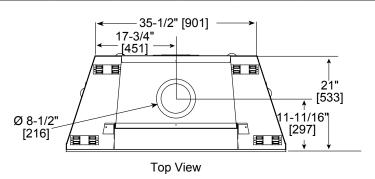
Specifications Caliber CD4842IFT



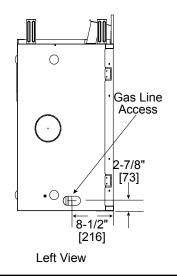
Please consult the manufacturer's installation manual for all details and requirements before making a final design layout decision.

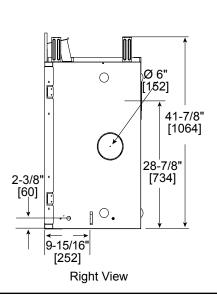
Caliber CD4842IFT Direct Vent Gas Fireplace

MODEL	FRONT WIDTH		BACK WIDTH		HEIGHT		DEPTH		GLASS SIZE
CD4842IFT	Actual	Framing	Actual	Framing	Actual	Framing	Actual	Framing	39 x 23-5/8
	48	49	35-1/2	49	41-7/8	42-1/8	21	22	



42-7/8" [1089] 36-5/8" [930] 35-1/2" [901] 43-1/8" [1096] 48" [1219] Front View



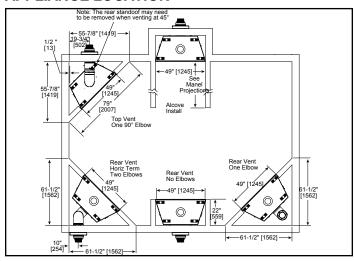


Specifications Caliber CD4842IFT

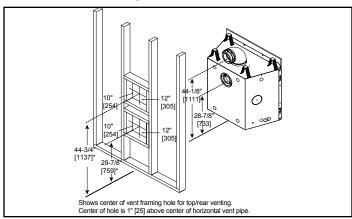
MINIMUM FIREPLACE CLEARANCES

AREA	TO COMBUSTIBLES (in inches)		
CLEARANCE TO CEILING	25		
COMBUSTIBLE/NON-COMBUSTIBLE FLOOR	0		
SIDES OF APPLIANCE	0		
FRONT OF APPLIANCE	36		

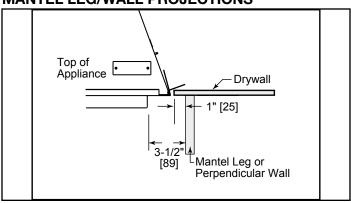
APPLIANCE LOCATION



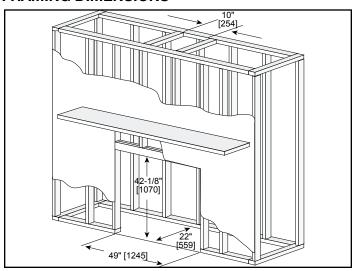
WALL PENETRATION



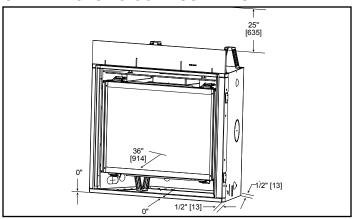
MANTEL LEG/WALL PROJECTIONS



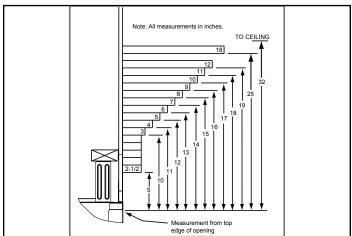
FRAMING DIMENSIONS



CLEARANCES TO COMBUSTIBLES



MANTEL PROJECTIONS



PRODUCT LISTING CODES				
US	ANSI Z21.88-2014			
CAN	CSA 2.33-2014			
C UL US LISTED	UL307B			

Product information provided is not complete and is subject to change without notice. Product installation must adhere strictly to instructions accompanying product to avoid risk of fire and potential injury.

Additional information can be found online at www.heatilator.com



